

#### **Datasheet**

# High sensitivity & High resolution Raman spectrometer

ATR2500

#### **Feature**

- Full free space design, super high sensitivity;
- Ultra-high sensitivity detector;
- Ultra-low noise circuit;
- Ultra-light, ultra-small, ultra reliable;
- Powerful spectral analysis software;
- Eliminate fluorescent background;
- Peak search and display;
- USB 2.0;
- Friendly man-machine interface.

#### **Application:**

- Nanoparticles and new materials
- Research of Research Institute
- Bioscience
- Forensic Medicine
- Material science
- Medical immunoassay
- Agriculture and food identification
- Gems and inorganic minerals identification
- Environmental science

#### **Describe:**

ATR2500 is a Raman spectrometer developed by Optosky for more than 20 years. After 5 years, it has developed a brand-new, optimized and designed high-sensitivity Raman spectrometer with breakthrough characteristics. It has ultra-small and ultra-light, High resolution, high sensitivity, high reliability, etc. ATR2500 adopts Optosky's latest full free space optical path technology, which increases the Raman signal collection efficiency by nearly 4 times, thereby increasing the sensitivity by 4 times.

The ATR2500 Raman spectrometer is very suitable for laboratory scientific research. It is small in size, high reliability, easy to measure, and the detection results are accurate and reliable. The excellent low stray light design of ATR2500 makes it easy to use. The multi-function software randomly distributed by ATR2500 has been strictly tested by hundreds of scientists around the world and collected their improvement opinions. After nearly a hundred versions of updates, the function is very complete and stable, which is very suitable for the development of Raman research.

Model	Spectral Range (cm <sup>-1</sup> )	Resolution (cm <sup>-1</sup> )
ATR2500-27	250-2700	4~6
ATR2500-40	200-4000	7~10

#### Note:

 Tested according to the American National Standard ASTM E2529-06;





## **Datasheet**

## 1 Performance Parameter

ATR2500					
Interface	USB 2.0				
Integration time	4ms - 120s				
Voltage	DC 5V±5%				
Work temperature	-10~45 °C				
Work humidity	< 95%				
D' (T. 4111/4111)	Without probe: 119.2×89×35 mm				
Dimension(L*W*H)	With probe: 139×89×35 mm				
Weight	390 g				
Reliability					
Spectral reliability	$\sigma/\mu < 0.5\%$ (COT 8 hours)				
Temperature reliability	Spectral shift $\leq 1 \text{ cm}^{-1} (10-40 \text{ °C})$				
Spectral intensity	<±5% (in 5 ~ 40 °C)				
Optical parameter					
Spectral range (cm <sup>-1</sup> )	250-2700	/	200-4000		
Resolution (cm <sup>-1</sup> )	4~6	/	7~10		
SNR	>1300:1 (918 cm <sup>-1</sup> of Acetonitrile, 4sIntergation, 130mW)				
Detector					
Model	Ultra-sensitive linear array detector				
Spectral range	200-1100 nm				
Effective pixels	2048 pixels				
Dynamic range	50000: 1				
Laser					
Center wavelength	785±0.5nm				
Half width	0.08 nm				
Maximum output power	≥300 mW, the actual output power software can be set				
Minimum power output adjustment	1mW				
Power stability	$\sigma/\mu < \pm 0.2\%$				
Raman probe					
Rayleigh Scatter Resistance	6 mm				
Operating Distance(OD)	OD>8				
NA	0.3				
Aperture	7mm				





## 2 ATR2500 Spectrum

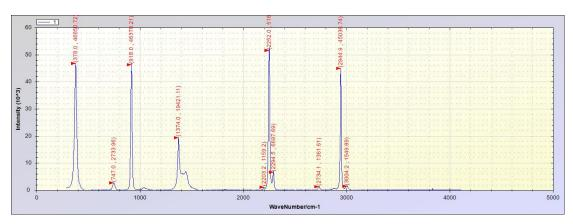
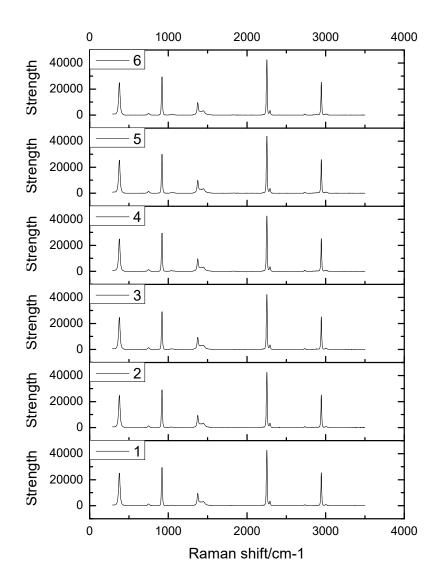


Figure 1 Raman spectrum curve test results; sample: acetonitrile, laser power: 130mW, measurement integration time: 4000ms.





### **Datasheet**

Figure 2 Spectral intensity repeatability test, the result is 0.06%, the spectral intensity stability is good.

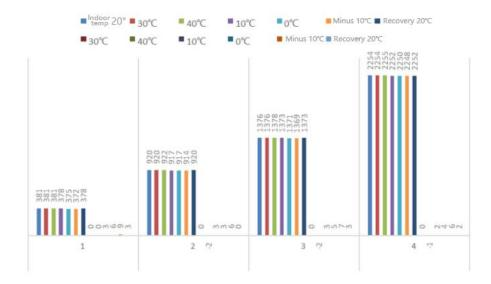


Figure 3 Temperature drift test, -10~40°C wavenumber drift

## 3 ATR2500 Dimensions

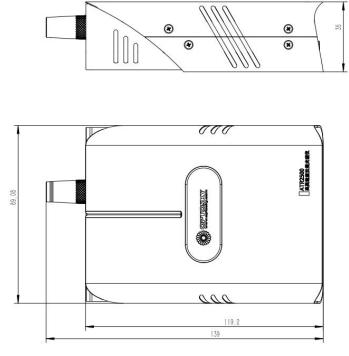


Figure 4 ATR2500 Dimensions